

# **Electronic temperature switch TC400** with LED-display

two switching outputs with one programmable switching output and one programmable analogue output



### **Description**

The temperature switch TC400 measures and displays temperature and has one or two switching outputs as well as an optional analogue output. The temperature set points, the reset points, the switching functions and the measuring range of the optional analogue output are simple to adjust via two buttons. All these features and the measuring range between -200 and +600°C cover the majority of temperature measuring and switching tasks.

Different process connections, which are also available as adjustable screw connections, underline the variability of the TC400. For fast response times a version with tapered stem is also available.

All wetted parts as well as the housing are made of stainless steel. The housing and the replaceable measuring insert are screwed together. This allows the exchange of the measuring insert without opening the connection to the process.

#### **Features**

- compact dimensions
- simple handling
- cost-effective
- short delivery times
- service-friendly
- customized solutions

### **Temperatur ranges**

- -50 to +125°C
- -50 to +200°C
- -0 to +400°C
- -0 to +600°C
- -200 to +600°C

### **Applications**

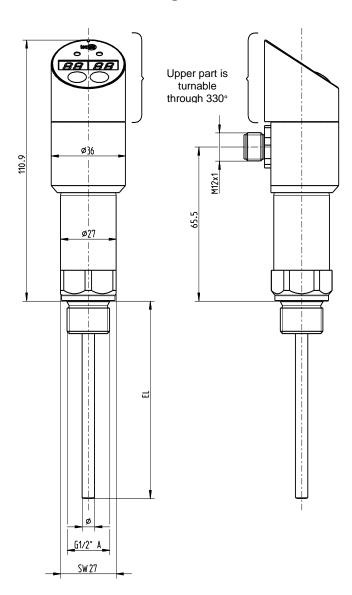
- mechanical engineering
- heating and cooling circuits
- air conditioning technology
- plant construction

Models: S5400, S5410

## **Technical data**

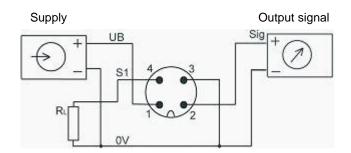
	TC400		
Model No.	S5400 - PT100 2-wire with two switch outputs		
	<b>S5410</b> – PT100 2-wire with one switch output and one analogue output		
Temperature ranges	-50 to +125°C ( standard )		
	-50 to +200°C		
	-0 to +400°C		
	-0 to +600°C		
	-200 to +600°C		
Measurement units	°C or F (selectable)		
Sensor	PT100 class B (standard) PT100 class A		
upply voltage 1230 V DC , overload and reverse polarity protection			
, 0	ripple < 10%		
Power consumption	≤ 50mA, without load current		
Process connections			
Fixed thread	G1/2 A, G1/4 A, G3/8 A, G3/4 A, 1/2NPT, 1/4NPT		
Compression fitting	G1/2 A, G3/8 A, G1/4 A, 1/2NPT		
·	Other connections on request		
Materials			
Process connection	Stainless steel 1.4571 (316Ti); other materials or coatings on request		
Housing	Stainless steel, display cover plastic		
Stem and			
working pressure			
Standard	from stem length (EL) 50mm: Ø6 x 0.75mm (up to 40bar)		
Optional	from EL 50mm: Ø8 x 1.75mm (up to 100bar)		
	from EL 50mm: Special parts made of solid material (up to 500bar)		
Fast response time version	EL 25mm: Ø3 x 0.25mm		
with tapered stem for up to	EL up to 100mm: Ø6 x 0.25mm with taper to Ø3 x 0.25mm		
12bar	from EL 100mm: Ø8 x 1.75mm with taper to Ø6 x 0.25mm with taper		
	to Ø3 x 0.25mm		
Outputs	2 switch outputs PNP or		
•	1 switch output PNP and 1 x analogue output 4-20mA:		
Switched outputs			
Switching function	adjustable normally closed (NC) or normally open (NO) contact		
Switching rating	100mA per switch output		
Adjustment	Programmable via the display		
- Set point	0.1° steps withhin temperature range		
- Reset point	0.1° steps from beginning temperature range until (set point – 0.1°)		
Analogue output	420mA programmable in 0.1° steps, span at least 20% of the temprange		
Signal	Dependent on the supply voltage; the relevant formula is $R = \frac{U_{Supply} - 7}{0.022} \frac{V}{A}$		
Load resistance			
Display	4-digit 7-segment LED display, red, 7.6mm high		
Accuracy	Switching output, analogue output and display:		
B 1 11 1111	Accuracy of PT100 + 0.1% of the temperature range		
Reproducibility	0.05%		
Electrical connection	Round connector M12x1; 4-pin gold-plated contacts		
Temperature ranges	00.000		
Storage	-30+80°C		
Ambient	-25+70°C		
T <sub>K</sub>	0.1% of measuring range per 10K		
EMC to IEC /	IEC 61000 / 4 / 2 ESD: B		
EN 61 326	IEC 61000 / 4 / 3 HF radiated: A		
	IEC 61000 / 4 / 4 Burst: A		
	IEC 61000 / 4 / 5 Surge: A		
	IEC 61000 / 4 / 6 HF mains borne: A		
Protection class	IP65 according to IEC 529		
Weight	Approx. 0.3kg depending on stem		

## **Dimension drawing:**



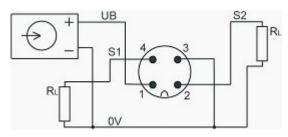
#### **Electrical connection**

TC400 with one switching output and one analogue output



TC400 with two switching outputs

### Supply



Signal	Plug	Colour cable (optional)
Supply: UB	1	Brown
Supply: 0V	3	Blue
Switching output 1	4	Black
Switching output 2	2	White
or analogue output		

For mediatemperatures higher than 125°C, we recommend a min. extension length of 50 mm or the using of the adjustable screw connection. For the Temperature range to 400°C is the min. extension length 50 mm and for range up to 600 °C is the extension length min. 100 mm.

# **Programming**

You will find a detailled programming description in the operating instructions, which are attached to each product.

Display Status LED

Switching point 1 switching point 2